
Changing the Display Language

The language on the display can be changed.


1 Tap "MENU".




2 Tap "♣".



3 Tap "LANGUAGE".



- \bullet Tap \wedge or \vee to move upward or downward for more selection.
- 4 Tap to the desired language.



 \bullet Tap \wedge or \vee to move upward or downward for more selection.